



EN

600x400

ATP





Refrigerated container for the transport of chilled and frozen products at a controlled temperature

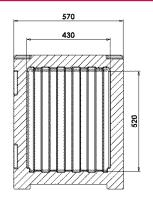
- Available in versions:
 - o AF: temperature adjustment range: from -25°C to +10°C;
 - o AFH: with heating kit and temperature adjustment range: from -25°C to +40°.
- Capacious and multifunctional, thanks to the bracket and runners system, it can transport GN and EN pans / grids / trays and 600x400 mm tote boxes.
- Insulation offered by container walls ensures that the temperature maintenance is guaranteed with a minimum number of ignitions of the cooling unit; this contributes limiting energy consumption.
- Available with static cooling unit, which ensures reduced electrical consumption, or ventilated, which ensures a greater speed of achievement and temperature uniformity inside the container.
- Cooling unit is triggered when inner temperature is higher than the temperature set with the programmable digital thermostat. This allows to maintain a constant temperature even in case of very high external temperatures.
- In the AFH versions, the heating unit is triggered when inner temperature is lower than the temperature set with the programmable digital thermostat. This allows to maintain a constant temperature even in case of very low external temperatures.
- Total compliance with the cold chain at all stages of transport.
- It can be transported using conventional vehicles: it allows to simultaneously transport chilled, frozen and ambient temperature products using a single non-insulated vehicle.
- Dual power source: during transport can be connected to the battery (or auxiliary battery) of the vehicle and, at the destination, can be connected to mains power.
- Manufactured using the rotational moulding technology: mono-block container and door (free of sharp edges, joints and welds).
- Fully recyclable at the end of the operating life.

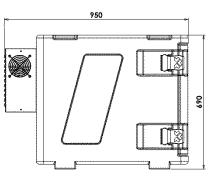
MANUFACTURING MATERIALS					
Polyethylene	inner and outer walls of the container and lid; suitable for food contact	Polyurethane	insulating material between the walls of the container and of the lid; free of CFC and HCFC		
Silicone	gasket	Polyamide reinforced with fiberglass	latches, hinges		
Galvanized steel	cooling unit frame	Stainless steel	built-in grip handles		

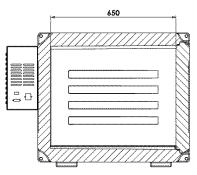
TECHNICAL CHARACTE	RISTICS		
AF Version	 da 0°C a +10°C da -18°C a +10°C da -25°C a +10°C 	AFH Version	 da 0°C a +40°C da -18°C a +40°C da -25°C a +40°C
+/- 0,5 °C	Degree of accuracy in temperature adjustment: • +/-0,5 °C		Protection against voltage drops of the vehicle battery, in case of falling below of the limit value of 11V
	Equipped with three cables: for power supply to 230Vac 50-60Hz		For power supply to 12Vdc • with Anderson connectors
	For power supply to 12Vdc • with Anderson terminal for connection to the Koala and with cigarette lighter plug on the other end of the cable • with Anderson terminal for connection to the Koala and fork terminals for connection to the battery of the vehicle (depending on the versions, see table in technical data for detailed information)		 Cooling unit performance guaranteed for use at ambient temperature: from +10°C to +30°C Container (insulated case) guaranteed for use: from -30° to +100°C
GAS	Coolant gas: • R134a (versions cooling unit on back and on top static 0°C +10/+40°C) (versions cooling unit on back vatilated 0°C +10/+40°C) • R452A (versions -18°C +10/+40°C -25°C +10/+40°C)	A REAL	Adjustment and control of the temperature with programmable digital thermostat
	Available in versions static and ventilated with cooling unit on back		Available in version static with cooling unit on top
	Static versions equiped with a "roll-bond" static evaporator. Lower energy consumption compared to the version with ventilated cooling unit		In ventilated versions (available with cooling unit on back) the ventilation system ensures a greater speed of achievement and temperature uniformity inside the container
tamproda.	USB data logger available (on request) to record temperature data during transport		Hermetic compressor with electronic control unit for adjustment and control equipped with overvoltage protections

TECHNICAL CHARACTE	RISTICS		
	Fitted with an easily removable door that opens up to 240°, facilitating washing in the dishwasher	3 3	Equipped with shockproof hinges, with high resistance to stresses
	Easily removable door gasket		Stainless steel built-in grip handles
	Practical and effective closing system, composed of two closing hooks in shock-proof material and an easily removable inner door seal		Fitted with adjustable venting valve
	Available on request, a set of uprights and support rails for housing GN pans or grids, trays or EN grids and 600x400 mm pastry trays		A stainless steel self- supporting grid for distributing the load into the container is available upon request
	Trolley in polyethylene (static versions 0°C +10/+40°C): • loading capacity 200 Kg; • 4 castors made of anti tracking rubber and PP; • castor diameter: 125 mm • 2 fixed castors • 2 swivelling castors,of which 1 with brake		Monobloc structure, no sharp edges, joints and welds
	Stainless steel interlocking kit available to interlock two stacked containers (modular system)		Insulated with CFC and HCFC-free polyurethane foam
K	Overall heat transmission coefficient: K=0,48 W/m2K		

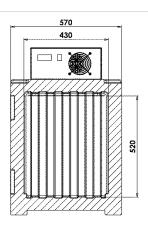
TECHNICAL SPECIFICATIONS

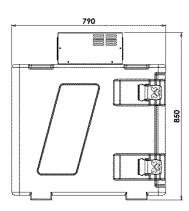


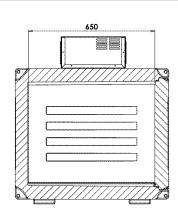




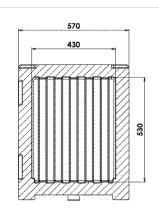
Model with cooling unit on back static 0°C +10/+40°C Cod.: K150AFDSDYM0, K150AFDSDZM0

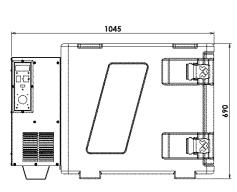


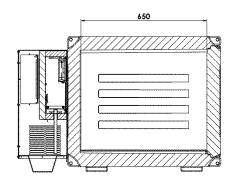




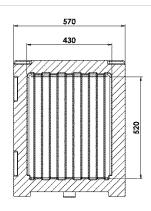
Model with cooling unit on top static 0°C +10/+40°C code: K150AFTSDYM0, K150AFTSDZM0

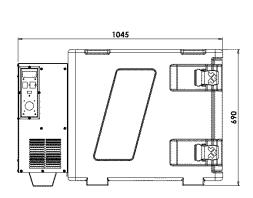


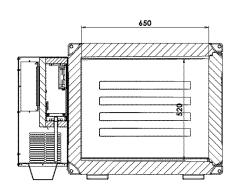




Model with cooling unit on back ventilated 0°C +10/+40°C code: K150AFDVDYM0, K150AFDVDZM0







Model with cooling unit on back ventilated -18/-25°C +10/+40°C code: K150AFDSCYM0, K150AFDSBYM0, K150AFDSCZM0, K150AFDSBZM0

Model	Code	12V Power supply Fork terminal	12V Power supply Cigarette lighter socket	Nominal absorption	Fuses
AF VERSION					
Koala 150 AF cooling unit on back static from 0°C to +10°C	K150AFDSDYM0		✓	0,35A to 230Vac 7A to 12Vdc	4A for 230Vac 15A for 12Vdc
Koala 150 AF cooling unit on top static from 0°C to +10°C	K150AFTSDYM0		✓	0,35A to 230Vac 7A to 12Vdc	4A for 230Vac 15A for 12Vdc
Koala 150 AF cooling unit on back ventilated from 0°C to +10°C	K150AFDVDYM0	✓		0,62A to 230Vac 12A to 12Vdc	4A for 230Vac 25A for 12Vdc
Koala 150 AF cooling unit on back static from -18°C to +10°C	K150AFDSCYM0	✓		1A to 230Vac 18A to 12Vdc	4A for 230Vac 30A for 12Vdc
Koala 150 AF cooling unit on back static from -25°C to +10°C	K150AFDSBYM0	\checkmark		1A to 230Vac 18A to 12Vdc	4A for 230Vac 30A for 12Vdc
AFH VERSION (w	ith heating kit)				
Koala 150 AFH cooling unit on back static from 0°C to +40°C	K150AFDSDZM0		✓	0,35A to 230Vac 7A to 12Vdc	4A for 230Vac 15A for 12Vdc
Koala 150 AFH cooling unit on top static from 0°C to +40°C	K150AFTSDZM0		✓	0,35A to 230Vac 7A to 12Vdc	4A for 230Vac 15A for 12Vdc
Koala 150 AFH cooling unit on back ventilated from 0°C to +40°	K150AFDVDZM0	✓		0,62A to 230Vac 12A to 12Vdc	4A for 230Vac 25A for 12Vdc
Koala 150 AFH cooling unit on back static from -18°C to 40°C	K150AFDSCZM0	✓		1A to 230Vac 18A to 12V dc	4A for 230Vac 30A for 12V dc
Koala 150 AF cooling unit on back static from -25°C to +40°C	K150AFDSDZM0	✓		1A to 230Vac 18A to 12V dc	4A for 230Vac 30A for 12V dc

Model	Code	Colour	External dim. (mm)	Internal dim. (mm)	Capacity I	Weight Kg
Koala 150 AF/AFH cooling unit on back static 0°C +10/+40°C	K150AFDSDYM0 K150AFDSDZM0	melange grey blue	570x950xh690	430x650xh520	148	37
Koala 150 AF/AFH cooling unit on top static 0°C +10/+40°C	K150AFTSDYM0 K150AFTSDZM0	melange grey blue	570x790xh850	430x650xh520	148	37
Koala 150 AF/AFH cooling unit on back ventilated 0°C +10/+40°C	K150AFDVDYM0 K150AFDVDZM0	melange grey blue	570x1045xh690	430x650xh530	148	55
Koala 150 AF/AFH cooling unit on back static -18/-25°C +10/+40°C	K150AFDSCYM0 K150AFDSCZM0 K150AFDSBYM0 K150AFDSBZM0	melange grey blue	570x1045xh690	430x650xh520	148	55
ACCESSORIES						
Set of brackets for runners	ABA250	stainless steel				2,5
Pair of runners	ABA302	stainless steel				1,2
Grid in stainless steel	AEA020	stainless steel	530x325xh12			1,3
Self-supporting grid in stainless steel	AEA012	stainless steel	430x630xh262			3
Trolley in polyethylene (for static versions)	THS30006	melange grey blue	625x845xh210			6,3
Sigle interlocking kit - 2 pieces -	RRI139	stainless steel	2 pezzi per kit			0,6
Label holder A5 dimensions	AMC106	transparent	242xh157	148xh210 -A5-		

